

Seasonal Influenza Report 2015-16

San Mateo County Health System, Public Health Policy and Planning Weeks 2 & 3 (Jan 10 to Jan 23, 2016)

www.smchealth.org/flu · Provider Reporting: 650.573.2348 · 650.573.2919 (fax) Volume 8, Issue 8

Catherine Sallenave MD, CD Controller · Moon Choi, Epidemiologist · Scott Morrow MD, MPH, Health Officer

Current Influenza Activity

San Mateo County

- During week 3 (ending 1/23/16), San Mateo County reported similar influenza activity to previous weeks
- Week 3 of the current season has a lower number of influenza detections than week 3 of the previous season (Figures 1 and 2).
- Within the County, based on reports from reporting county and hospital laboratories*, a within the County, based on reports from reporting county and nospital laboratories", a total of 1793 specimens have been tested for influenza since the beginning of influenza season, and eight (0.4%) tested positive for influenza during week 3. A total of 378 specimens have been tested for RSV since the beginning of the influenza season with four (1.1%) testing positive during week 3 (Figures 1, 3, and 4).
- San Mateo County Public Health Laboratory (SMC PHL) has the ability to further subtype positive influenza A specimens. During week 3, no specimen in the SMC PHL tested positive for influenza A.
- Influenza-like illness (ILI) surveillance of chief complaint data from San Mateo Medical Center ED is lower than the same period last season (Figure 5).

California

- Influenza activity in California was reported as "widespread" during week 3.
- Of 2,992 specimens tested, 453 (15.1%) were positive for influenza. Of the positive specimens, 239 (52.8%) were influenza A, of which 25 (10.5%) were H1, 14 (5.9%) were H3, and 200 (83.6%) were not subtyped. The remaining 214 (47.2%) tested positive for influen-
- Outpatient visits for ILI in week 3 were 1.6% which was slightly higher than 1.5% in week 2.
- There were no influenza-associated deaths in those less than 65 years of age reported
- Hospital visits for Pneumonia and Influenza (P&I) for week 3 were higher (5.6%) than week 2 (5.0%) but are within expected levels for this time of year.

United States

- During week 3, influenza activity saw an increase in the United States.
- Of the 13,517 specimens tested by clinical laboratories, 680 (5.0%) were positive for influenza, of which 500 (73.5%) were influenza A and 180 (26.5%) were influenza B.
- Of the 865 specimens tested by public health laboratories, 242 (27.9%) were positive for influenza. Of the positive specimens, 195 (80.6%) were influenza A, of which 121 (62.1%) were H1 and 39 (20.0%) were H3, with 35 (17.9%) having no subtyping performed. The 47 (19.4%) remaining specimens were influenza B, of which 25 (53.2%) were of Yamagata lineage, 8 (17.0%) were of Victoria lineage, and 14 (29.8%) had no lineage performed.
- No influenza-associated pediatric deaths were reported during week 3.
- During week 3, 6.8% of all deaths reported through the 122-Cities Mortality Reporting System were due to P&I. This percentage was below the epidemic threshold of 7.2% for
- No states experienced high ILI activity; three states (CT, MD, SC) experienced moderate activity; five states (AZ, IL, NJ, OK, VA) low ILI activity; the remaining 42 states experienced minimal ILI activity.

Number of Positive Influenza & RSV Tests by Week Figure 1 San Mateo County, 2013-16



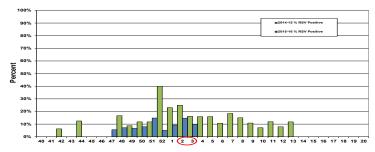


Figure 2 Number of Positive Influenza Tests by Type and Week, San Mateo County, 2014-16



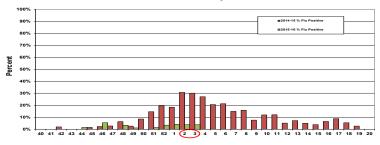
CDC Disease Week





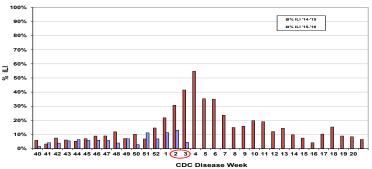
CDC Disease Week

Percentage of Positive Influenza Specimens from Reporting Labs San Mateo County, 2014-16 Figure 4



CDC Disease Week

Figure 5 Proportion of Influenza-like Illness Visits (ILI): San Mateo County Medical Center ED, 2014-16 Influenza Seasons



TEST OR TREAT?

Flu activity in San Mateo County is increasing. Eight specimens during week 3 tested

- Test outpatients with suspected flu and high risk of complications, who are being considered for antiviral treatment. Consider empiric treatment in high-risk outpatients and those with progressive disease. Consider testing children <2 years of age to rule
- Test hospitalized patients with suspected flu. Consider empiric treatment, especially in high-risk patients and those with progressive disease.
- Antivirals used for treatment: Oseltamivir or Zanamivir

*Our reported numbers do not represent all cases of influenza within SMC, but are intended to demonstrate trends in influenza

"Our reported numbers do not represent all cases of influenza within SMC, but are intended to demonstrate trends in influenza activity. This issue does not represent data from Kaiser.

Sources: SMC: San Mateo Medical Center, Sequoia Hospital, Mills-Peninsula Hospital, San Mateo County Public Health Lab; CA: California Influenza Surveillance Project: http://www.cdph.ca.gov/programs/vrdl/Pages/
California Influenza Surveillance Project says; US: CDC Flu Activity and Surveillance: http://www.cdc.gov/flu/weekly/fluactivity.htm

1 This data reflects Kaiser hospitalizations only.